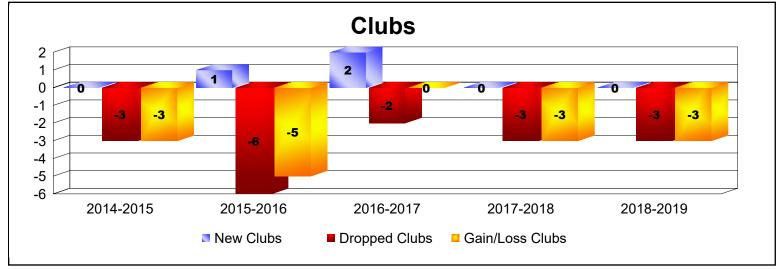
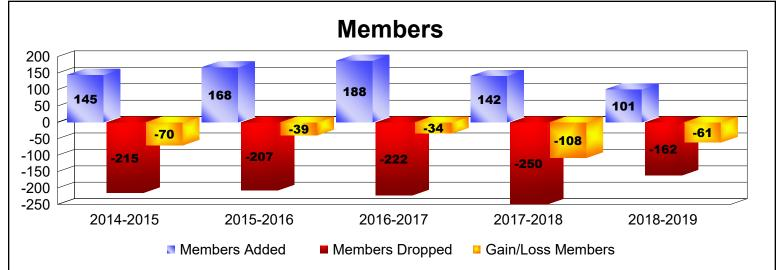
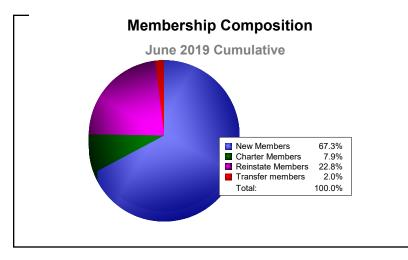
District 30 S

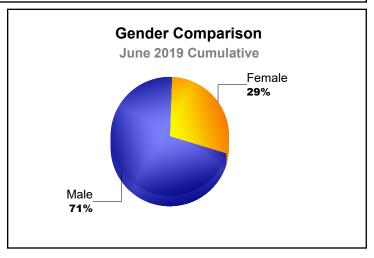
As of June 2019 Cumulative

Year	New Clubs	Dropped Clubs	Gain/ Loss Clubs	New Members	Charter Members	Reinstate Members	Transfer Members	Total Member Added	Total Members Dropped	Gain/ Loss Members
2014-2015	0	-3	-3	136	1	6	2	145	-215	-70
2015-2016	1	-6	-5	117	32	15	4	168	-207	-39
2016-2017	2	-2	0	104	60	18	6	188	-222	-34
2017-2018	0	-3	-3	130	5	4	3	142	-250	-108
2018-2019	0	-3	-3	68	8	23	2	101	-162	-61
Average	1	-3	-3	111	21	13	3	149	-211	-62









MBR0065 Page 1 of 1 10/23/2019 1:29:20PM